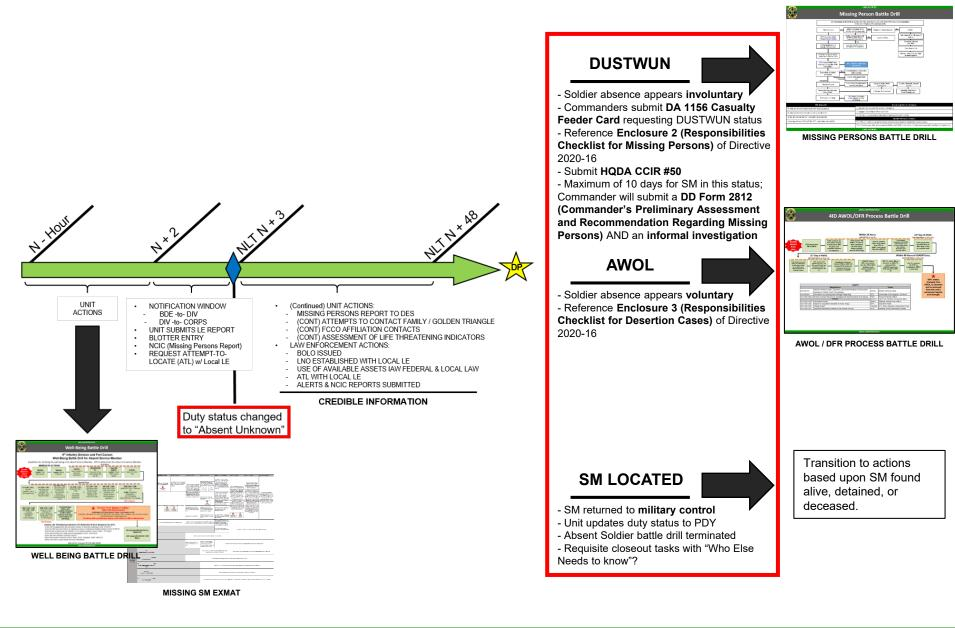
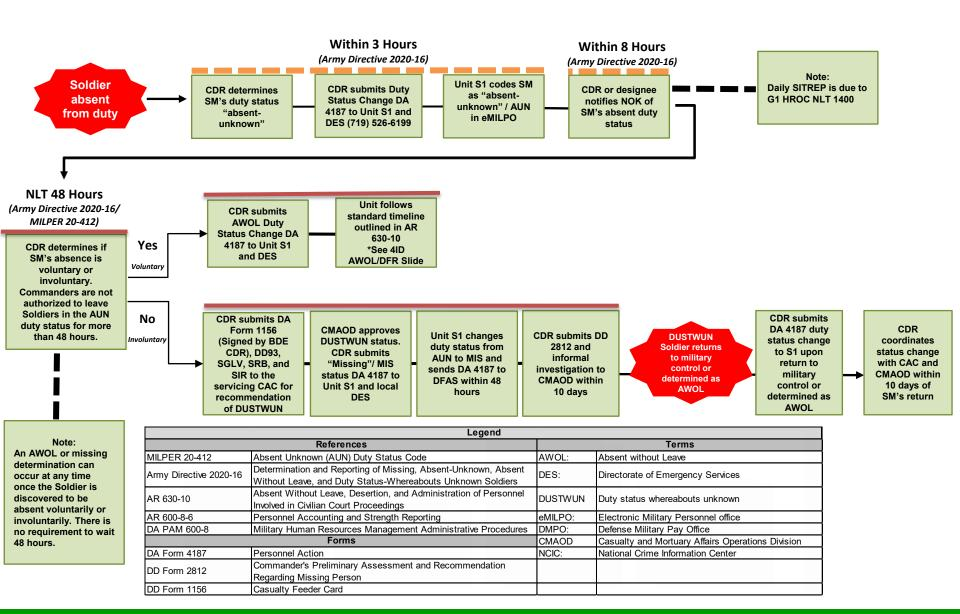


## **4ID Absent Soldier Flowchart**







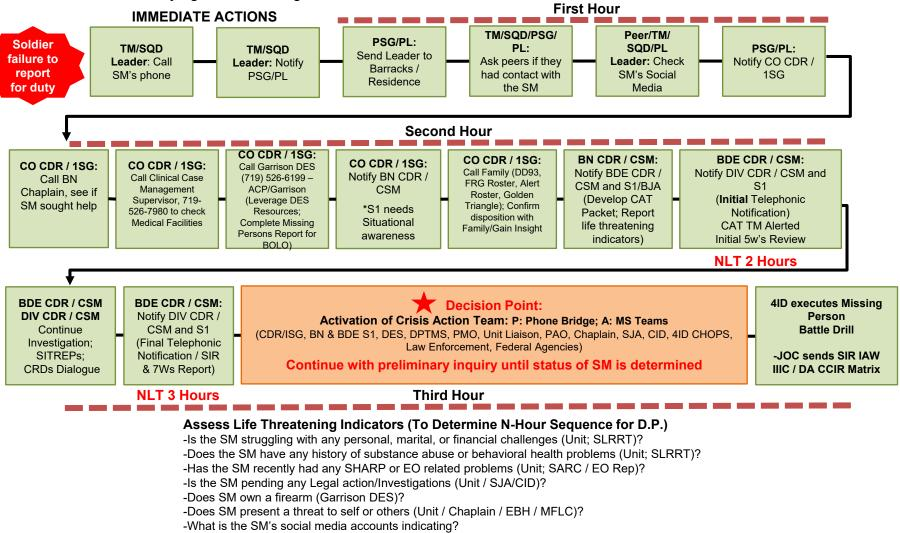




## **Well-Being Battle Drill**

#### 4<sup>th</sup> Infantry Division and Fort Carson Well-Being Battle Drill for Absent Service Member

Guidelines for verifying the well-being of an absent Service Member. SOP to determine the status of a Service Member.



JAG 24-hr Contact #:719-666-0639

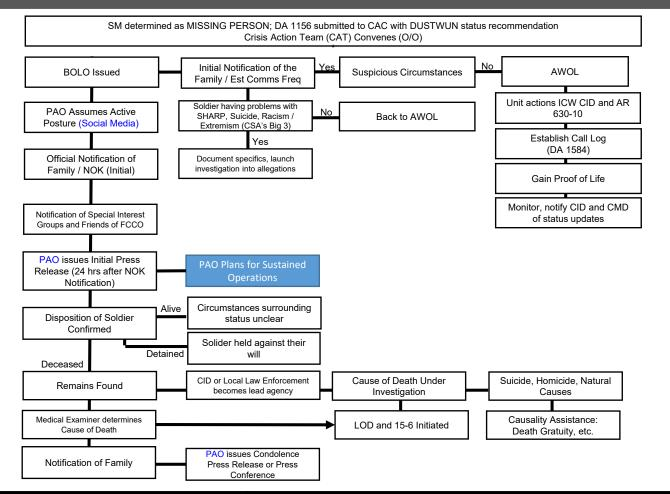


# Missing SM EXMAT

N-HOUR SEQUENCE (SM FAILURE TO REPORT)		IMMEDIATE ACTIONS	Notification+1 hr	Notification+2 hrs	Notification+3 hrs	N+4 hrs to NLT N+48 hrs	Day+3 to Day+10	Day+11 to Day+31	Day+32 to Day+34	
UNIT LEADERSHIP ACTIONS	SQD Level Leadership	Call SMs Phone, notily PSC/FL, Execute well being battle drill Well up y mite Sticker	Sand Lasder to Barracks / Residence, ask peem if they had recent contact, check SMs social media, notify CD leadership	Call golden triangle to confirm disposition and gain insight, and begin filling out missing persons information sheet Hang frame Hang frame	Begin building CAT packet answering assessment of 2% threatening Indicators (well being being brite off), Directive 2023-16 Cinclesures 2 and 3) () human 2, off	Continued unit actions - missing persons report to DES, attempts to contact family / golden triangle, assessment of this threatening indicators, and contact of the NoX NT Hvist, Make recommendation NT Hvist, Make recommendation NT Hvist, Make recommendation NT Hvist, Make and Status (DUSTWUN or AWOL)	Execute Missing Person or AWOL Estile Drill; If the proponderance of	Unit commandem will submit completed IDD 23122 AND the completed IDD 23122 AND the IDD 2312 AND the IDD 2312 AND THE IDD 2312		
	CO Level Leadership	Execute Well Being Eattils Drift; Familiarize w/ Potential Outcomes		Unit reports missing Soldier to DDS and numbs Missing Person Information Sheet, check local Incaronation with DDS, and Requests Attempt To-Locate w/ Local II (718-532-6398), cell IN Chaptelin (see HDM nought help), cell divisid case management supervisor (718-332-7300) to check medical fadilities, notify IN CDR / CSM	Initiate Duty Status Change to Abaset Unknown; DA 4137 to Unit 51 and DES	Determine whether SM is having problems with the GS/Is Big 3 (GMAP, Suide, or Rackm or Extension): Begin answering questions contained in DA Directive 2020-16 Endourse 2 and 5; Prepare DA 135 Causaby Feeder Card and SR reporting. Mails recommendation NIX 11448 on SM rists (DUSTWUN or AWOL)	Intelligence and an anti- enderson angenetic the 24 Advances of investments of the 24 Advances of investments of the anti- testmen and the sub- main of the 24 Advances of the 25 Mark of the 25 Advances of the 25 Advances of the 25 Advances of the the 25 Advances o	commander require additional time to complete the investigation, or request to continue categoriting the Sum at DUSTWIC, commander will submit a request to CMACO. Only the Summary of the Adaption of the Adaption Content of the Adaption of the Adaption of the Adaption of the Adaption of the Adaption of the Adaption to Adaption of the Adaption to Adaption of the Adaption to Adaption of the Adaption of Adaption of the Adaption of Informat the completed Insettigation (Informat the completed Insettigation)	Unity assessing SMs absence remaining involuentary will controue the mining persons barls addition that DM Crists Additions from pursuasts 2500 AdV approval. Units assessing SMs absence the main voluentary will continue to process the SM under DA PAM GOOT from AWOL to a r Desaster status.	
	BN / BDE Level Leadership			Notification Window BDE CDR / CSM, BDE 51, BJA, DV CDR / CSM (Initial Telephonic Notification and SWs)	Notify DIV CDR / CSM (Final telephonic notification, SR, and TWR) Code Solitier as "Abaset Unknown or AUN" in eMIPO The Bemplaton	Continue Investigation, SITREPs, and ODE Dialogue on SM status (DUSTWUR or AWOL)				
	DIV Level Leadership			Notification Window DIV to IIIC	CG telephonically informs IIC CDR; Decision Pt: Establish Crisis Action Team?	Continue investigation, SITREPs, and CDRs Dialogue; Prepare HQDA CCIR 650 submission				
INSTALATION ACTIONS	DES / CID Contact #: 719-244-3360 or 719-338-1905	Receive initial reporting an	d begin coordinating response	Receives unit reports, inputs blotter entry, insues BOLO, requests an attemp to locate w/localiaw enforcement, and submits report to ALSRTS		SOLO Issued, LNO Established with Local LS, Attempt to Locate w/ Local LE, ALERTS and NOIC Reports Submitted; Continued work with Local LE Agencies in DIV response				
	LAW ENFORCEMENT AGENCIES I CW DES - CoS PD: 719-444-7000, Fountain PD: 719-382-8555, El Paso Co. Sherrif: 719-390-5555					Coordinate and expand search / response in an attempt to locate SM	Continued coordination and expansion of resources to determine SM status			
	DPTMS Contact #: 719-330-8575	Work in conju			tion with DES to facilitate operations on the installation					
DIV STAFF ACTIONS	CHOPS FCOC 24-hr Contact Number: 719-526-5500			Review initial SWs and BDE 7Ws report, provide WARNO to CAT Team	Receive BDE 7Wit and prepare submission to CoS for review and subsequent submission to IIIC; Continue coordination of resources as appropriate / upon request	Continue	d coordination with staff, leaders, and assets available to assist in determining 2M status			
	G1 Contact Number: 719-503-0127 or 719 237-7684				Assist DN / BDE Six as the subject matter expect for ap submission based upon SM status		Continued interaction with BN / SDE S1s and the servicing CAC / CMAOD based upon SM status			
	PMO Contact #: 716-868-0730 or 850-384-3947				Work in conjunction with DE2; Advise the crisis action team throughout the DNV response					
	SJA JAG 24-hr Contact Number: 719-666-0639				Advite CMD TMs at all levels and the DIV origination team on appropriate legal actions throughout the DIV response					
	CHAFLAIN Contact #: 719-440-9390 or 803-687-3755				Advise and prepare necessary response to all associated parties throughout the DIV response					
	PAD Contact #: 719-331-0305 or 910-992-1468				Assume an active social media posture, prepare initial press release, plan for sustained operations, prepare press releases or press conferences, and BPT issue condolences					



### **Missing Person Battle Drill**

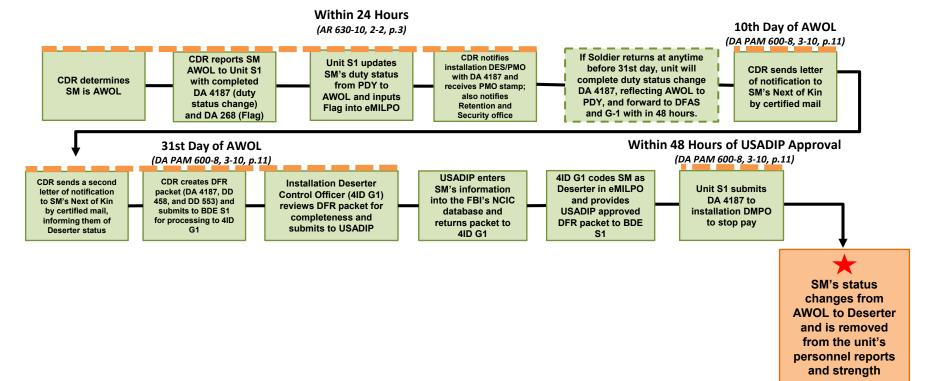


RFIs (Example)	Overarching Themes (Example)				
At what point do we seek help from local populace	1. People First – Concern for Soldier / SM's family				
At what point do we conduct a press conference	2. Engaged Leadership at the lowest level				
· · ·	3. CSA Big 3 – Sexual assault/Harassment Racism/Extremism Suicide				
When do we announce "Foul Play" is suspected	Top Line Messages (Example)				
Need input from G1/SJA/PMO IRT Unit actions for AWOL	TL 1 – The command is concerned for the missing Soldier and are keeping the family informed of all actions.				
	TL 2 – Provide as much information as possible (Soldier went AWOL of own volition / foul play may be expected / investigation is ongoing / etc.				



#### **4ID AWOL/DFR Process**





Legend								
	Regulations	Terms						
AR 630-10	Absent Without Leave, Desertion, and Administration of Personnel Involved in Civilian Court Proceedings	AWOL:	Absent without Leave					
AR 600-8-6	Personnel Accounting and Strength Reporting	DES:	Directorate of Emergency Services					
DA PAM 600-8	Military Human Resources Management Administrative Procedures	PMO:	Provost Marshal Office					
	Forms	eMILPO:	Electronic Military Personnel office					
DA Form 4187	Personnel Action	DMPO:	Defense Military Pay Office					
DA Form 268	Report to Suspend Favorable Actions (Flag)	DFR:	Drop from Rolls					
DD Form 458	Charge Sheet	USADIP:	U.S. Army Deserter Information Point					
DD Form 553	Deserter/Absentee Wanted by the Armed Forces	NCIC:	National Crime Information Center					